

### Dear Friend,

At the outset, we at Haier thank you for your interest in our range of products. A unique and international range of appliances designed solely with the purpose of making modern life simpler. And how! The entire Haier range of appliances ranging from Refrigerators, Televisions, Washing machines, Air-conditioners, Microwave ovens, Dishwashers, Wine Coolers, Freezers, Visicoolers, and Chocolate Coolers combines the best of technology, features, performance and styling. Altogether, it is a result of our perfect understanding of your lifestyle and needs.

But what is a great product without great service? Leaving no stone unturned in giving you the best of service, we have also established an extensive network of authorised dealers and authorised service centers, so that you get a lifetime of great and timely service for your Haier Appliance.

It has been an honor and a pleasure bringing these hi-tech products to you and we hope that you get as much happiness using them as we have got putting them together for you.

### **Happy Inspired Living!**

Thanking you





## **CONTENTS**

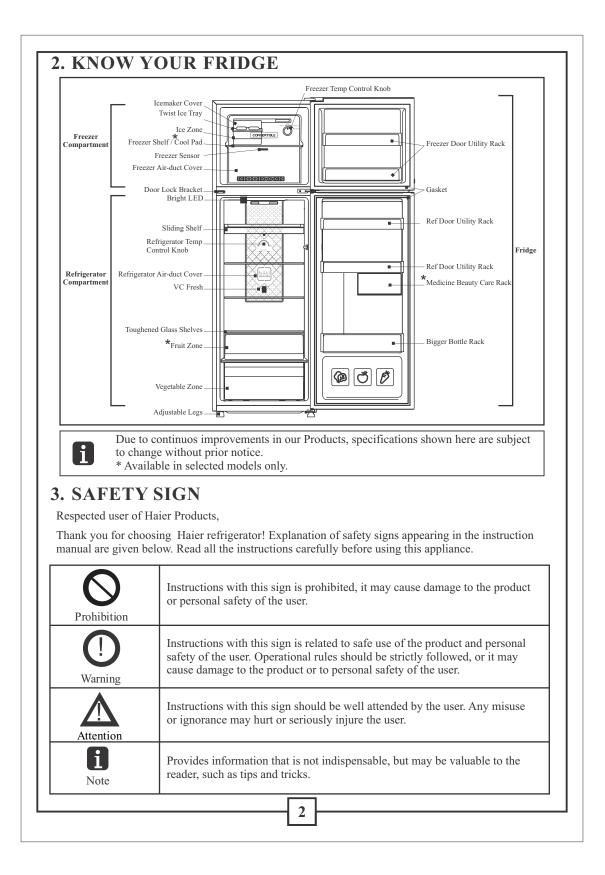
1.	PRODUCT FEATURES	01
2.	KNOW YOUR FRIDGE	
3.	SAFETY SIGN	02
4.	SAFETY PRECAUTIONS	03
5.	PRODUCT INSTALLATION GUIDELINES	05
6.	BASIC INSTALLATION STEPS	
7.	HOW TO OPERATE	07
8.	FOOD STORAGE GUIDELINES	
9.	DEFROSTING	09
10.	CLEANING	09
11.	GENERAL SUGGESTIONS	09
12.	FACTS	
13.	BASIC TROUBLESHOOTING BY YOURSELF	11
14.	E-WASTE GUIDELINE MANUAL	

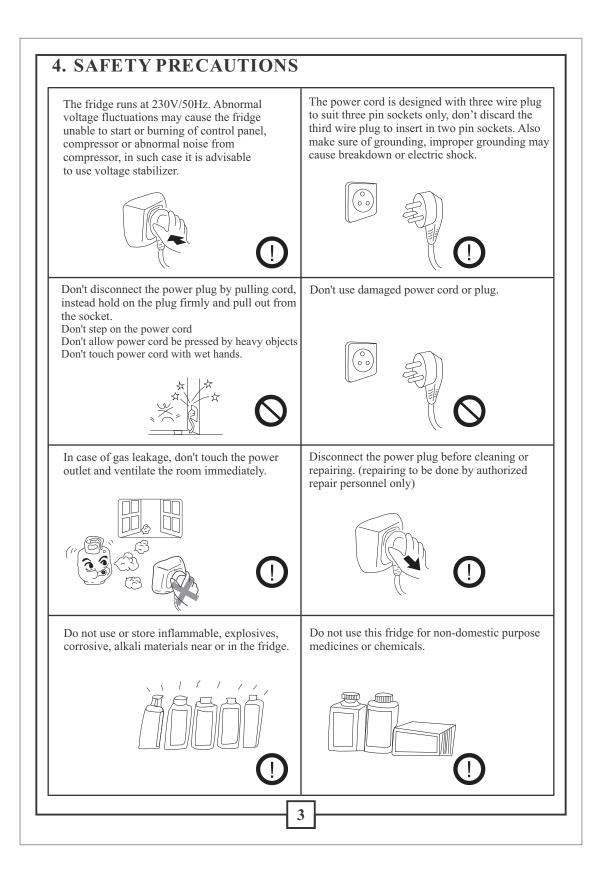
# **1. PRODUCT FEATURES**

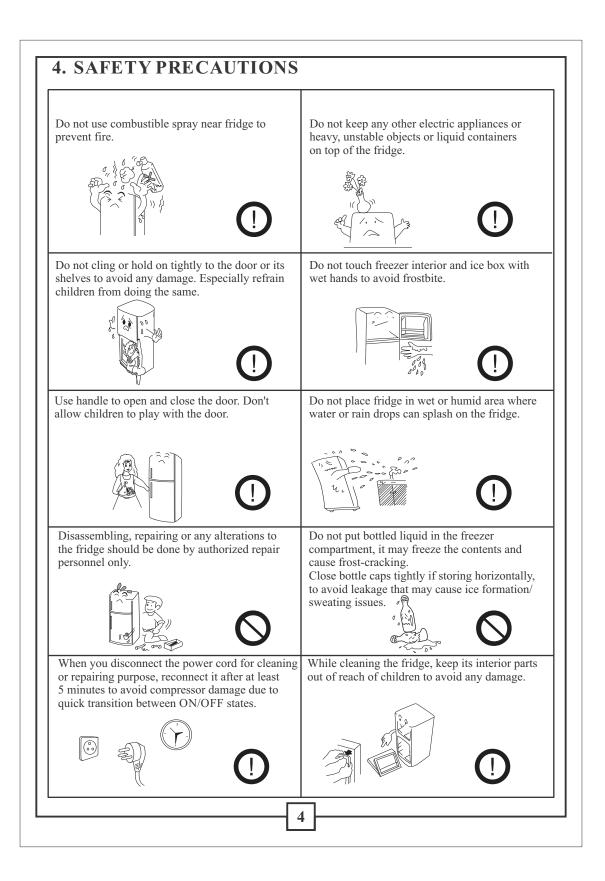
- Twin inverter technology
- Turbo icing
- Twin energy saving mode
- Swift convertible
- Double-control quick cooling technology of refrigerator and freezer
- Durable LED lighting
- White light source-energy saving, environmental friendly and long life
  Separate storage for fruits and vegetables

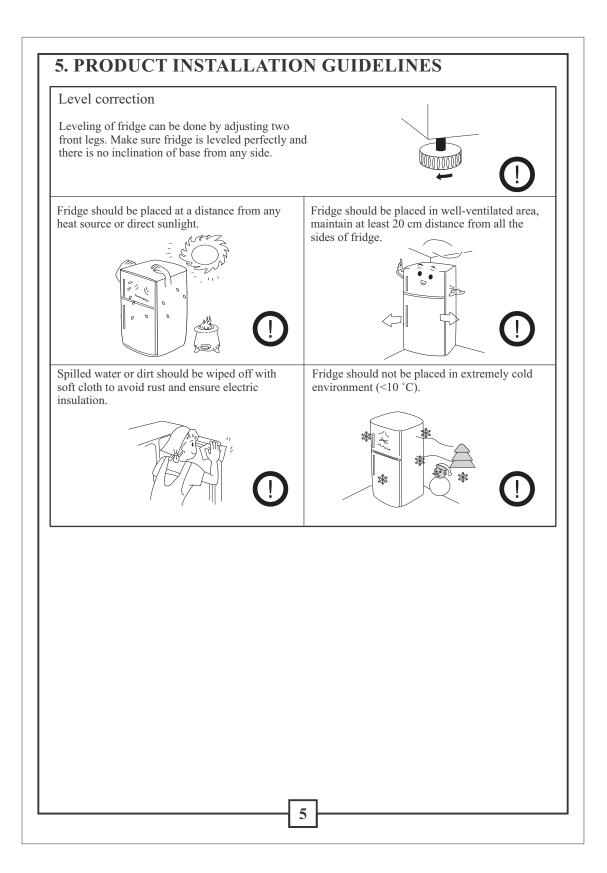
1

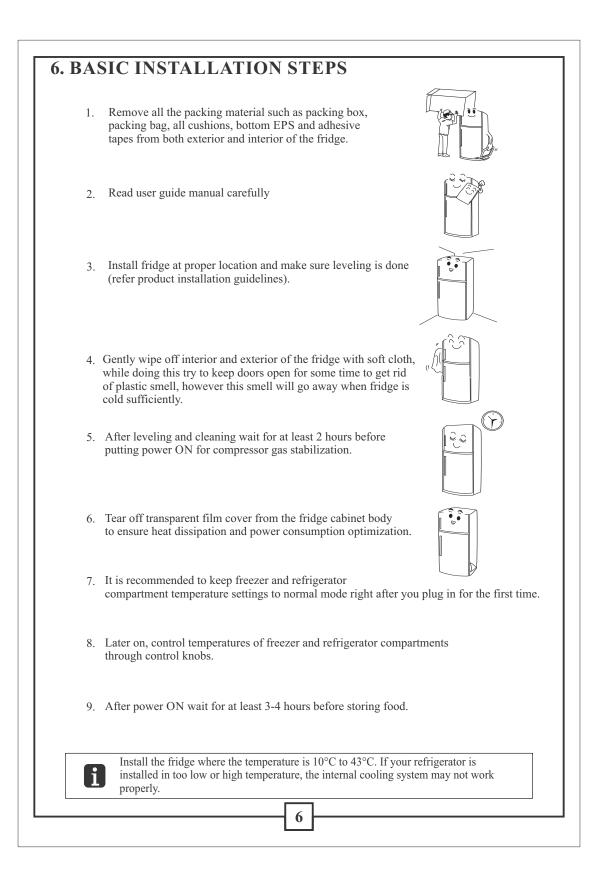
- Invisible air-duct convenient and easy access for food storage
- Three-dimensional air supply
- Cold storage for heat insulation during power-off
- Separate storage for medicine & beauty products
- VC fresh technology






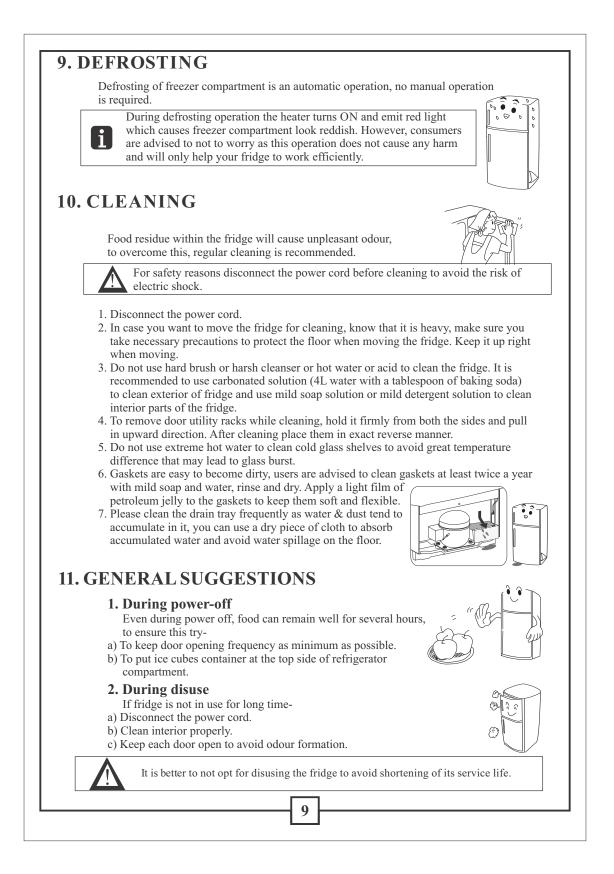








Do not keep hot food in fridge, bring it down to room temperature before storing it in. This will help to reduce power consumption.	Wipe off excessive moisture gathered on food or containers or bags, this will lead to retain food's freshness for longer time.
Food should be covered up with bags or other type of containers, this will help food to retain its taste and nutrients for longer time.	Try to reduce door opening frequency and do not keep door open for longer time.
Do not store food items very close to each other, keep some distance between them for cool air circulation.	Avoid placing high moisture contained food items close to the fridge walls, rather place them near to the door to avoid being frozen.
It is recommended to store root vegetables (ex. Carrot, Beetroot) without their leaves to avoid water dripping from their leaves.	When keeping frozen food for thawing, keep refrigerator compartment temperature lower to save energy.
Food items such as onions, ginger, garlic can remain fresh for longer time even at room temperature. No need to refrigerate them.	Food items such as banana, pineapple, papaya, and muskmelon can turn bad easily if stored at low temperature. Avoid refrigerating them for long time.
While storing large sized food items, make smaller portions to freeze it quickly.	Once frozen food is melted prefer to cook them immediately to ensure its quality. Do not choose to freeze them again.
Different food items should be packed in separate packages, prefer good quality transparent packages to ensure food taste and quality.	Do not store large amount of food items (> 3 kg) in freezer compartment at once.



## **11. GENERAL SUGGESTIONS**

#### **3. During Holidays**

- a) During moderate length holidays, leaving fridge in normal operation is preferable.
- b) During long holiday period, it is recommended to take out all food items, disconnect the power, clean interior properly and leave each door open to prevent adour formation.
- c) To operate again after holidays, keep fridge running for 3-4 hours before storing food.

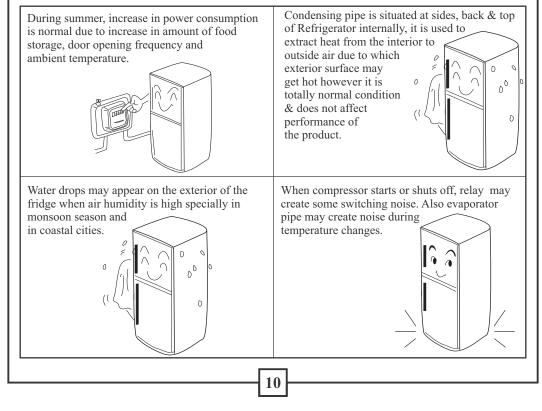
### 4. During Shifting

- a) Disconnect the power supply.
- b) Take out all the food items.
- c) Fasten all shelves and boxes of both the compartments with the help of adhesive tape.
- d) Fasten each door with the help of adhesive tape or lock the doors.
- e) For safety reasons it is recommended that two people should carry the fridge and inclination angle shouldn't be more than 45°.
- f) Do not move fridge by holding it's handles.

Prohibited: Never keep the fridge flat parallel to the ground.



# **12. FACTS**



Problem Description	<b>Probable Root Cause</b>	What you can do ?
*	Power supply off	Check refrigerator's main supply plug is connected to the socket and the switch is ON.
Refrigerator does not work	House fuse blown	Get this fixed with the help of an electrician.
not work	Stabilizer does not work	Try connecting power plug directly to the wall socket, if it works then get the stabilizer fixed by repairing center.
Refrigerator attempts to start but fails to operate	Insufficient voltage supply	Install a voltage stabilizer in the mains with the help of an electrician.
	Improper setting of freezer/refrigerator compartment temperature control knobs	Set refrigerator temperature control knob in coldest range i.e. $5 \sim 7$ position. Freezer temperature control knob can be set as desired however Super Freeze position will be coldest.
	Hot food storage	Avoid storing hot food as it is, let them be at room temperature before keeping them inside refrigerator.
Law Casling	Insufficient space for cool air circulation	Maintain some distance between food containers, do not cover refrigerator interior parts with cloth or plastic sheets.
Low Cooling	Door not closed properly	Make sure to close door properly after everytime you open i
	Door opening frequency is high	Reduce door opening frequency, as it allows ambient hot air to get inside.
	Refrigerator placed near to heat source	Do not install refrigerator near to oven or room heater or in contact with direct sunlight.
	Lack of ventilation in area surrounded by refrigerator	Maintain at least 20 cm distance from all sides of refrigerator.
Over Cooling	Improper setting of freezer/refrigerator compartment temperature control knobs	Set refrigerator temperature control knob in less cold range i.e. $1 \sim 3$ position. Freezer temperature control knob can be set as desired temperature, however normal position will be less cold.
	Refrigerator leveling not done	Adjust levels by rotating front two legs of refrigerator
Noise	Normal relay switch ON/OFF noise	Whenever refrigerator starts or stops working, cut-in or cut- off noise gets generated from relay located in compressor. Generation of this noise is absolutely normal condition.
Odour	Poorly wrapped food	Wrap food items properly, close box lids and bottle caps tightly. Make sure utensils are covered with their lid. Clean regularly
Formation of water drops on exterior of refrigerator	High humidity in atmosphere	Specially during monsoon season atmospheric humidity increases due to this there are chances of water drops formation on exterior of refrigerator, make sure you wipe of this moisture regularly to ensure products performance.
Poor ice formation	Improper setting of freezer compartment temperature control knobs	For quicker ice or ice-cream formation, set the freezer temperature control knob to Super Freeze position.
Ice cubes have odour / taste	Unsealed packages in the freezer compartment may be transmitting odour / taste to the ice cubes or Interior needs cleaning.	Ice tray and ice collecting box to be emptied and washed, clean interior frequently.
LED / Lamp not working	LED / Lamp is out of order or No power supply.	Call authorized service center for repair or replacement.
If problem	persists, please contact you	r nearest authorized service center for assistance.

## **14. E-WASTE GUIDELINE MANUAL** (Disposal of the product) HAZARDS OF IMPROPER HANDLING AND/OR IMPROPER RECYCLING OF ELECTRONIC WASTE

This crossed out wheeled bin symbol on the product and its user guide represents the product and its electronic accessories are covered by the E-waste management and handling rules 2011 and the product should not be disposed off with other household waste at the end of their working life.

Improper handling or improper recycling of the electronic waste results in hazardous metals/substances getting released into environment and it is harmful to human health.

### Do's :

- Give discarded electronic equipments only at authorized electronics waste collection centers near you so that e-waste can be disposed or recycled in a proper way.
- Drop the discarded electronic equipments only in the bins meant for the electronic waste
- Ask the retailer about the take back schemes.
- Consult the authorized service center as to whether the electronic equipment can be repaired or not, before discarding the same.
- Tell your neighbors and other persons about the hazards of improper disposal or handling or improper recycling of electronic waste.
- If the unwanted electronic equipments still does work or can be repaired then consider donating them.

### Don'ts :

- Don't dump the discarded electronic equipments in open or in any land fill site as the same will result in contaminating the Soil and the ground water
- · Don't dispose of the discarded electronic equipments in household bins or municipal bins
- Don't sell or give your discarded electronic equipments to any trash dealer or kabadiwala. any disposal through unauthorized agencies or person will attract action under Environment Protection Act 1986

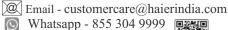
Recycling of electronic equipments helps to save natural finite resources and also reduces the environmental and health risks associated with improper handling/disposing the electronic waste We should minimize our impact on the earth and protect the environment for future generations.

**RoHS** This appliance is RoHS compliant, which restricts the use of certain hazardous substances in electrical and electronic equipment. We take pride on meeting the toughest environmental standards in the world as represented by RoHS criteria.

Contact for further information:

Haier Appliances (India) Pvt. Ltd. Building -1, Okhla Industrial Estate Phase El, New Delhi-110020

Toll Free No. (24X7): 1800-102-9999 1800-419-9999







# HAIER REFRIGERATOR WARRANTY CARD



Customer Name:....

Address:

Dealer Seal/Haier Seal:....

### HAIER WARRANTY

HAIER APPLIANCES (INDIA) PVT.LTD.(here-in-after referred to as "the company") hereby offers the following warranty to the domestic purchaser commencing from the date of purchase. The company, at its own sole discretion, will free of charge repair or replace any defective part or parts which prove to be defective in workmanship and/or materials and not due to abnormal or improper usage by the customer/consumer.

Product	Warranty Period		Parts Not Covered
Refrigerator	Comprehensive Period		
rtenigerater	on product	on Compressor Only	Plastic.
1.All Side By side & French Door Models	12 months	108 Months	Glassware
2.BMR with prefix- HRB 475	12 monuis		and Bulb
3.GTM / TM with prefix- HRF			
4 BMR / BM with prefix- HRB			


TERMS AND CONDITIONS OF WARRANTY:

- 1. The warranty term will commence and shall automatically terminate on completion of warranty period from the date of invoice.
- The company is not liable for any delay in servicing due to reasons beyond the control of the company or any of its authorized service centers.
- Parts replaced or repaired under this warranty are warranted throughout the remaining period of the original warranty.
   It is entirely left to the company's discretion to repair/replace parts at the site of installation or at the authorized service
- center of the company. 5. This warranty shall be strictly limited to the repairs or replacement of defective parts specified in the warranty. 6. This warranty shall not, in any case, extend towards payment of any monetary consideration whatsoever or return of the
- 7. The company may repair/replace parts free of cost during the warranty period. This warranty does not cover any Excise
- Duty, central or sales tax, octroi and other local taxes or levies on the components/parts. 8. The parts shall be replaced by functional/operating/ equivalent material only and not necessarily with brand new ones and
- are likely to be different from the one originally fitted. The parts thus removed shall be taken back by the company. 9. The company reserves the right to retain any part or component replaced at its sole discretion during the warranty period.
- 10. In no event the company or its authorized service center shall be liable for any consequential damages or resulting liability, damage or loss arising directly or indirectly out of any defect in the product.
- 11. This warranty is not valid in case of the following events:
- a. If the product has been installed/serviced/repaired/opened or tampered by any unauthorized personnel/technician.
  b. If defects arise/caused by accidents, alteration, misuse, neglect, substitution of original components with spurious/nongenuine components, attacked by household pest/ rodents, flood, earthquake, lightning and /or any other act of God/natural calamities.
- c. The product is shifted outside India.
- 12. Any change of location or change in the ownership during the warranty period must be intimated in writing to the company.
- The company's employees or its authorized representatives have no authority to vary the terms of this warranty.
   This warranty is effected in New Delhi and claims, if any, shall be made only before the courts having jurisdiction in New
- 14. This warranty is effected in New Delhi and claims, if any, shall be made only before the courts having jurisdiction in New Delhi and no claims shall be made against the company outside New Delhi not withstanding that the appliances may have been sold or delivered elsewhere.
- 15. This offer entitles customer to enjoy free of cost an extended warranty during the warranty period on select models as above mentioned.
- 16. Labour, Gas charging and Transportation charges to be paid by customer accordingly during the extended warranty period of 108 months.
- 17. After the expiry of this warranty and/ or extended warranty period, the customer has to bear service charges and taxes as applicable.
- 18. Don't switch off the Refrigerator for long duration. If switch off then it could cause sealed system blockage or joint corrosion, which can result a leak.
- Note: All consumer electronic products as listed in Schedule II of the E-waste Handling & Management Rules, 2011 should be disposed of according to the procedure laid under the said Rules.

	0N	A	~~~~~~~~~~~~~~~~~~~~~~~~~~~~~~~~~~~~~~~
Haier	Customer Name:	Address:	
	Serial No	Date of Purchase:	Model No
nspired living	Dealer Seal/Haier Seal:		



Haier is the biggest Home Appliances Brand\*in the world. We represent a higher quality of life across 166 countries, and have transformed the way people live. Haier has touched millions of lives. Bringing to them a whole range of products that go far beyond mere appliances. Haier boasts of a product range of 15,100 models across 96 categories. Haier products are inspired by actual usage patterns of people and are designed in R&D centers globally. Adding that little extra makes the difference. Haier is today welcomed by millions to make their today better than yesterday. At Haier, we call this Inspired Living.



민준